

FEATURES

- Industrial Standard SIP-3 Package
- ▶ Pin-out compatible with LM78xx Linear Regulators
- Fully Regulated Output Voltage
- Low Ripple & Noise
- Excellent Efficiency up to 96%
- Operating Ambient Temp. Range -40°C to +85°C
- Low No Load Power Consumption
- No Min. Load Requirement
- Over Temp. and Short Circuit Protection



PRODUCT OVERVIEW

The MINMAX M78AR-1 series is a new range of switching regulators designed as a drop-in replacement for old LM78xx linear regulators with low efficiency. The regulators come in a package which fits in the standard TO-220 footprint of linear regulators.

The high efficiency and low stand-by power consumption of these switching regulators offer the designer a new, cost-efficient solution for many applications.

Model Selection Guide							
Model Number	Input Voltage	Output	Output Current	Max. capacitive	Efficiency (typ.)	Efficiency (typ.)	
	Range ₍₆₎	Voltage	Max.	Load	@Min. Vin	@Max. Vin	
	VDC	VDC	mA	μF	%	%	
M78AR033-1	6.5 ~ 32	3.3	1000	470	93	87	
M78AR05-1	6.5 ~ 32	5	1000	470	94	90	
M78AR12-1	15 ~ 32	12	1000	470	96	94	

Input Specifications

Parameter Conditions				Unit		
Input Surge Voltage (1 sec. max.)				VDC		
Short Circuit Input Power			1.5	W		
@No Load		1		mA		
Input Filter All Models Internal Capacitor		Capacitor				
	@No Load	@No Load	-0.3 -0.3 @No Load 1	-0.3 34 1.5 @No Load 1		

Output Specifications

Parameter	Conditions		Min.	Тур.	Max.	Unit
Output Voltage Setting Accuracy					±2.0	%Vnom.
Line Degulation	Vin Min to May OFull Load	3.3V, 5V		±0.2	±0.4	%
Line Regulation	Vin=Min. to Max. @Full Load	12V		±0.1	±0.2	%
Land Degulation	L. 100/ h- 1000/	3.3V, 5V		±0.4	±0.6	%
Load Regulation	lo=10% to 100%	12V		±0.25	±0.4	%
Minimum Load	No minimum Load Requirement					
Dipple & Noice		3.3V, 5V			50	mV _{P-P}
Ripple & Noise	0-20MHz Bandwidth	12V			75	mV_{P-P}
Transient Recovery Time	50% Load Step Change			250		µsec
Transient Response Deviation				±2		%
Temperature Coefficient					±0.015	%/°C
Short Circuit Protection	Continuous, Automatic Recovery					



Switching Regulator 1A, SIP Package



M78AR-1

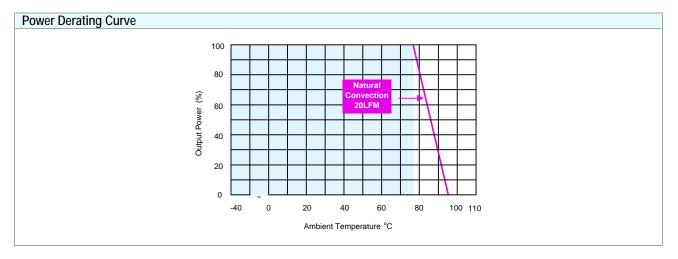
Switching Regulator 1A, SIP Package

General Specifications

Parameter	Conditions	Min.	Тур.	Max.	Unit
I/O Isolation Voltage	None				
Switching Frequency			420		KHz
MTBF(calculated)	MIL-HDBK-217F@25°C, Ground Benign	9,000,000			Hours

Environmental Specifications					
Parameter	Conditions	Min.	Тур.	Max.	Unit
Operating Ambient Temperature Range	Natural Convection	-40		+85	°C
(See Power Derating Curve)		-40		+60	C
Case Temperature				+95	°C
Storage Temperature		-55		+125	°C
Thermal Shutdown	Internal IC junction		150		°C
Humidity (non condensing)				95	% rel. H
Cooling	Natural C	Convection			
ead-free reflow solder process				240	°C
(1.5mm from case for 10Sec.)				260	

EMC Specifications Standards & Level Parameter Performance Radiation without adding any external components EMI EN55022, FCC part 15 Class A,B(7) Conduction with external components ESD EN61000-4-2 Air±8kV А Radiated immunity EN61000-4-3 3V/m А EMS Fast transient(4) EN61000-4-4 ±0.5kV А Conducted immunity EN61000-4-6 3Vrms А PFMF EN61000-4-8 3A/m А





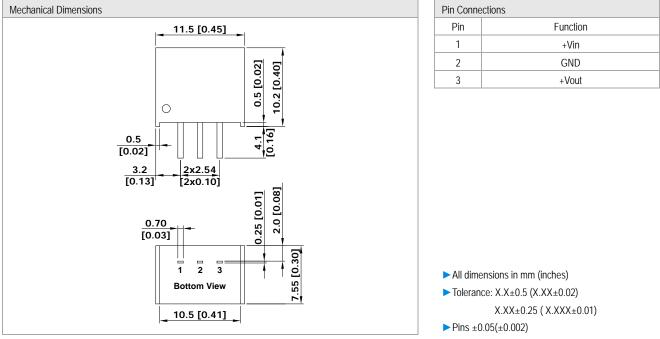
M78AR-1

Switching Regulator 1A, SIP Package

Notes

- 1 Specifications typical at Ta=+25°C, resistive load, nominal input voltage, rated output current unless otherwise noted.
- 2 Other input and output voltage may be available, please contact factory.
- 3 We recommend to protect the converter by a slow blow fuse in the input supply line.
- 4 The M78AR-1 series can meet EN61000-4-4 by adding a capacitor across the input pins. Suggested capacitor: 22µF/50V(CHEMI-CON KY).
- 5 That "natural convection" is about 20LFM but is not equal to still air (0 LFM).
- 6 With a input capacitor 22µF/50V (CHEMI-CON KY) for input voltage >28VDC, the input voltage allows 32VDC, max.
- 7 To meet EN55022 Class A,B an external filter, please contact MINMAX.
- 8 Specifications are subject to change without notice.

Package Specifications



Physical Characteristics

Case Size	:	11.5x7.55x10.2mm (0.45x0.30x0.40 inches)
o		
Case Material	:	Non-Conductive Black Plastic (flammability to UL 94V-0 rated)
Pin Material	:	Alloy 42
Weight	:	2.2g



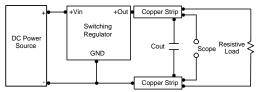
M78AR-1

Switching Regulator 1A, SIP Package

Test Setup

Peak-to-Peak Output Noise Measurement Test

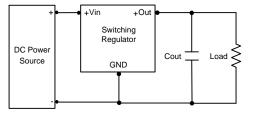
Use a Cout 0.47µF ceramic capacitor. Scope measurement should be made by using a BNC socket, measurement bandwidth is 0-20 MHz. Position the load between 50 mm and 75 mm from the DC/DC Converter.



Technical Notes

Output Ripple Reduction

A good quality low ESR capacitor placed as close as practicable across the load will give the best ripple and noise performance. To reduce output ripple, it is recommended to use 3.3µF capacitors at the output.



Maximum Capacitive Load

The M78AR-1 series has limitation of maximum connected capacitance on the output. The power module may operate in current limiting mode during start-up, affecting the ramp-up and the startup time. The maximum capacitance can be found in the data sheet.